



MODULAR BACKING BOARD ASSEMBLY NOTES



www.aldridgetraffic.co.uk

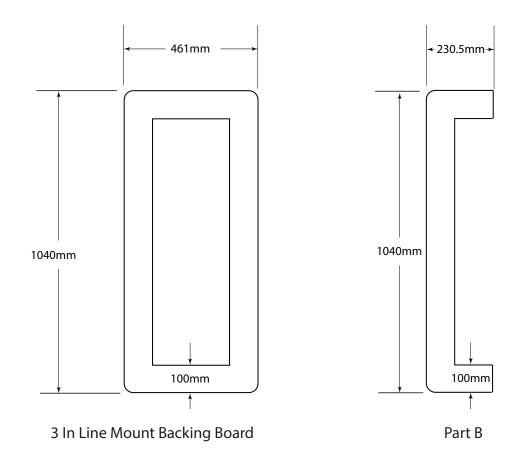




ATS - ENVIROLITE 3 INLINE BACKING BOARD

Our Backing Boards are made from 4mm thick poly prop, our tools are sandblasted to give the backing board a rough texture compared to phase 1 that had a smooth texture.





Backing board made up of 2 x sections (Part B) 230.5mm x 1040mm and 4mm thick Dimensions given are approximate only. They are measured from widest point to widest point.

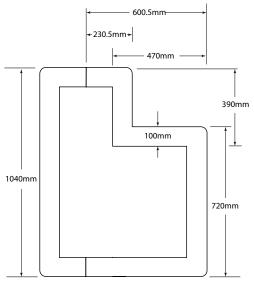
Unit D3+D5, Cowlairs Southglade Business Park off Rigley Drive Top Valley, Nottingham NG5 9RA





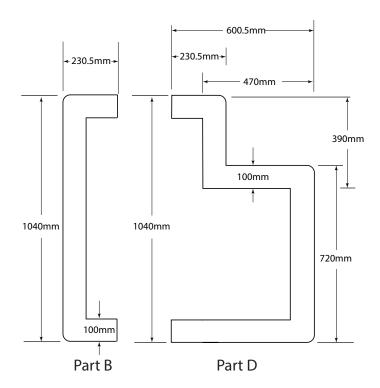
ATS - ENVIROLITE DOUBLE SIDE MOUNT BACKING BOARD

Our Backing Boards are made from 4mm thick poly prop, our tools are sandblasted to give the backing board a rough texture compared to phase 1 that had a smooth texture.





Double Side Mount Backing Board



Backing board made up of 2 x sections (Part B) 230.5 x x1040mm + (Part D) 600.5 mm x 1040 mm and 4mm thick Dimensions given are approximate only. They are measured from widest point to widest point.

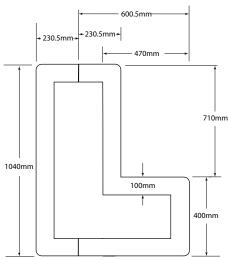
Unit D3+D5, Cowlairs Southglade Business Park off Rigley Drive Top Valley, Nottingham NG5 9RA





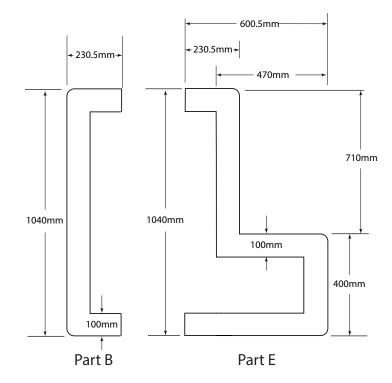
ATS - ENVIROLITE SINGLE SIDE MOUNT BACKING BOARD

Our Backing Boards are made from 4mm thick poly prop, our tools are sandblasted to give the backing board a rough texture compared to phase 1 that had a smooth texture.





Single Side Mount Backing Board



Backing board made up of 2 x sections (Part B) 230.5 x 1040mm and (Part E) 600.5 x 140mm and 4mm thick Dimensions given are approximate only. They are measured from widest point to widest point.

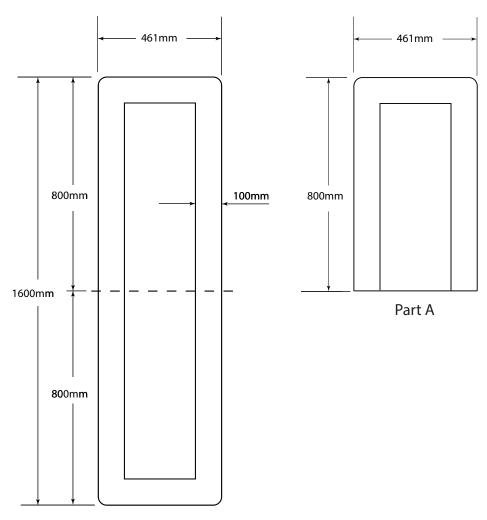
Unit D3+D5, Cowlairs Southglade Business Park off Rigley Drive Top Valley, Nottingham NG5 9RA





ATS - ENVIROLITE 4UP VERTICAL BACKING BOARD

Our Backing Boards are made from 4mm thick poly prop, our tools are sandblasted to give the backing board a rough texture compared to phase 1 that had a smooth texture.





Backing board made up of 2 x sections (Part A) 461mm x 800mm and 4mm thick Dimensions given are approximate only. They are measured from widest point to widest point.

Unit D3+D5, Cowlairs Southglade Business Park off Rigley Drive Top Valley, Nottingham NG5 9RA